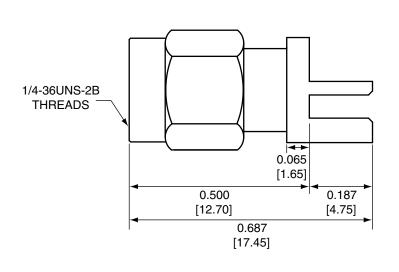
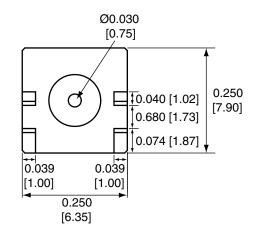
Description	Material	Finish
Body	Brass	Nickel
Pin	BE CU	Gold
Insulation	PTFE	N/A
Washer	PH Bronze	Gold
Gasket	SI Rubber	Rubber

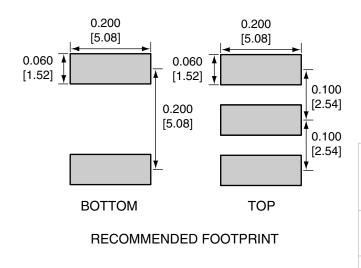
	REVISIONS			
REV	DESCRIPTION	DATE	APPV	
В	Revised Footprint Dimension	30-Jul-09	CJ	
С	Updated footprint and dimensions; Added new title block	10-JUL-12	SAH	





SIDE VIEW

BACK VIEW



NOTES: (UNLESS OTHERWISE SPECIFIED)

TITLE:

- 1. ALL DIMENSIONS ARE IN INCHES [mm].
- 2. DIMENSIONS APPLY AFTER FINISHING.
- 3. MANUFACTURE TO BE COMPLIANT WITH EU ROHS DIRECTIVE.
- 4. SAFETY BREAK ALL SHARP CORNERS AND EDGES .02 MAXIMUM.

WARNING: THIS DRAWING CONTAINS PROPRIETARY INFORMATION THAT IS THE SOLE PROPERTY OF LINX TECHNOLOGIES, AND SHALL BE TREATED AS SUCH. NO DISCLOSURE OR REPRODUCTION OF THIS DOCUMENT IS PERMITTED, IN WHOLE OR IN PART, WITHOUT THE EXPRESS WRITTEN PERMISSION OF LINX TECHNOLOGIES OR ITS DESIGNATED AGENTS.

DESIGNATED AGENTS.

MATERIAL:

TOLERANCES:
.020 [0.50]-200 [5.00]=±.008 [0.20]
.200 [5.00]-1.200 [30.00]=±.016 [0.40]
1.20 [30.0]-4.75 [120.0]=±.024 [0.60]
4.75 [120.0]-12.40 [315.0]=±.040 [1.0]

DRAWN: B.MURPHY DT: 10-JUL-12

A

SMA

FOR

FOR

SIZE

DWG. NO.

ENGR: S.HOGAN

FOR 0.062" THICK BOARD SIZE DWG, NO.

| DT: 10-JUL-12 | SCALE: 2:1 | DO NOT SCALE DRAWING | SHEET 1 OF 1

SMA MALE EDGE MOUNT

159 ORT LANE

MERLIN, OR 97532